

### Santa Clara County

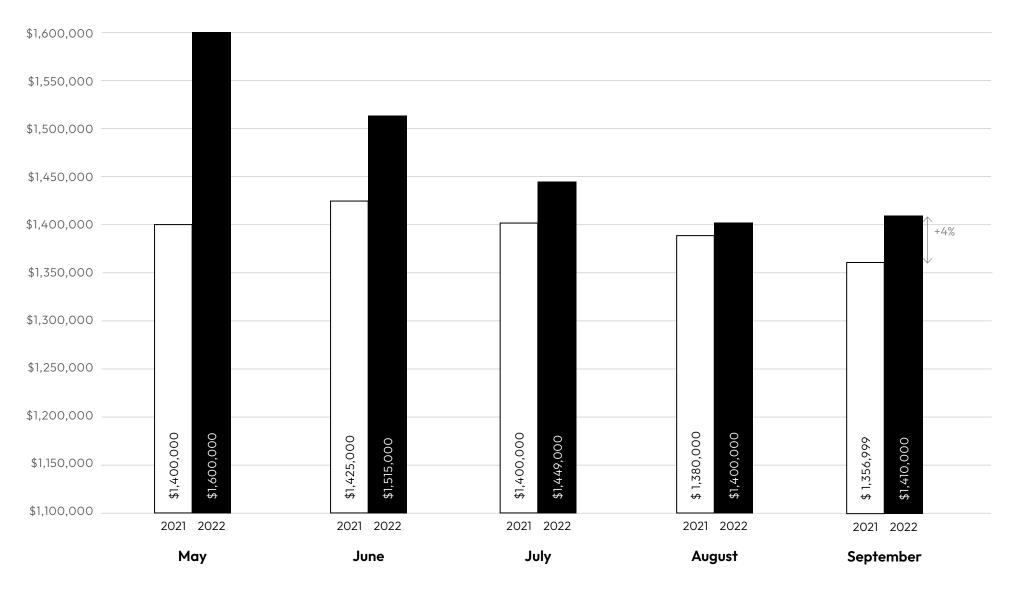
September 2022



## **Median Sales Price**

BY MONTH, YEAR-OVER-YEAR

Current Year
Previous Year



#### Santa Clara County

September 2022



### **Median Sales Price**

BY MONTH

\$1,700,000 —																																
\$1,600,000 —																																
\$1,500,000 —																																
\$1,400,000 —																													_	-		
\$1,300,000 —				SI	Pbe	gins																										
\$1,200,000 —																													_			
\$1,100,000 -																																
	\$1,100,000 \$1,090,000 \$1,108,000	\$1,073,750	\$1M \$1,126,944	\$1,220,000	\$1,219,000	\$1,240,000	\$1,223,888	\$1,230,000	\$1,250,000 \$1 236 000	\$1,230,000 \$1 240,000	\$1,234,000	\$1,225,000	\$1,230,000	\$1,250,000	\$1,350,000	\$1,375,000	\$1,410,000	\$1,425,000	\$1,400,000	\$1,385,000	\$1,370,000 \$1,500,000	\$1,420,000	\$1,439,444	\$1,380,000	\$1,500,000	\$1,600,000	\$1,620,000	\$1,600,000	\$1,515,000	\$1,449,000	\$1,400,000	\$1,410,000
\$900,000 -	Sept - 19 Oct - 19 Nov - 19	Dec - 19	Jan - 20 Feb - 20	Mar - 20	Apr - 20	May - 20	Jun - 20	1	Aug - 20	Sept - 20	Vov - 20	Dec - 20	Jan - 21	Feb - 21	Mar - 21	Apr - 21	May - 21	Jun - 21	Jul - 21	Aug-21	Sept- 21	Nov- 21	Dec- 21	Jan- 22	Feb-22	Mar-22	Apr- 22	May- 22	Jun- 22	Jul- 22	Aug-22	Sep-22

#### Santa Clara County

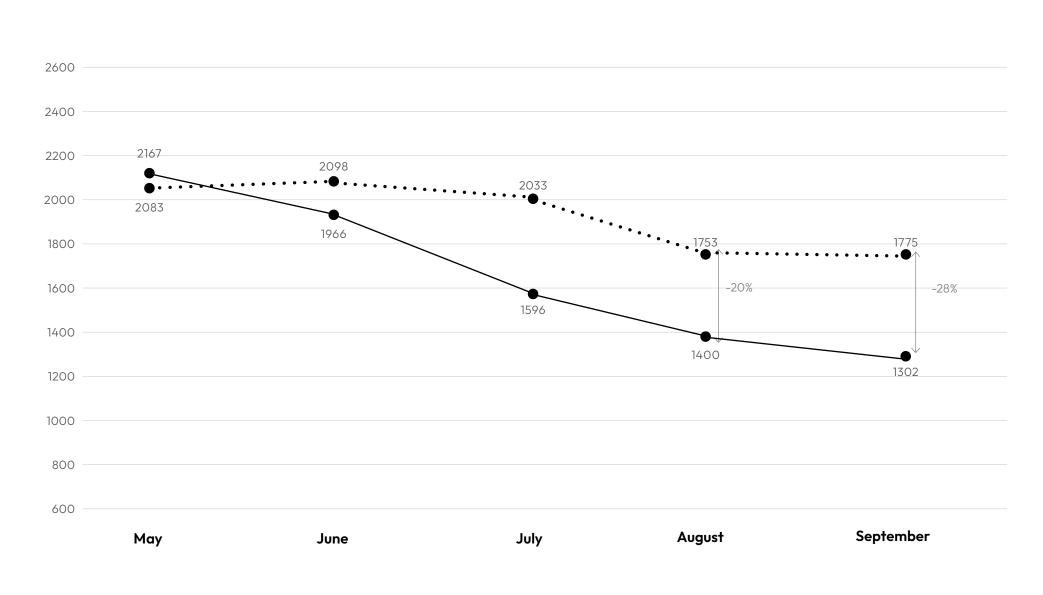
September 2022



# **New Listings**

BY MONTH, YEAR-OVER-YEAR

Current Year Previous Year



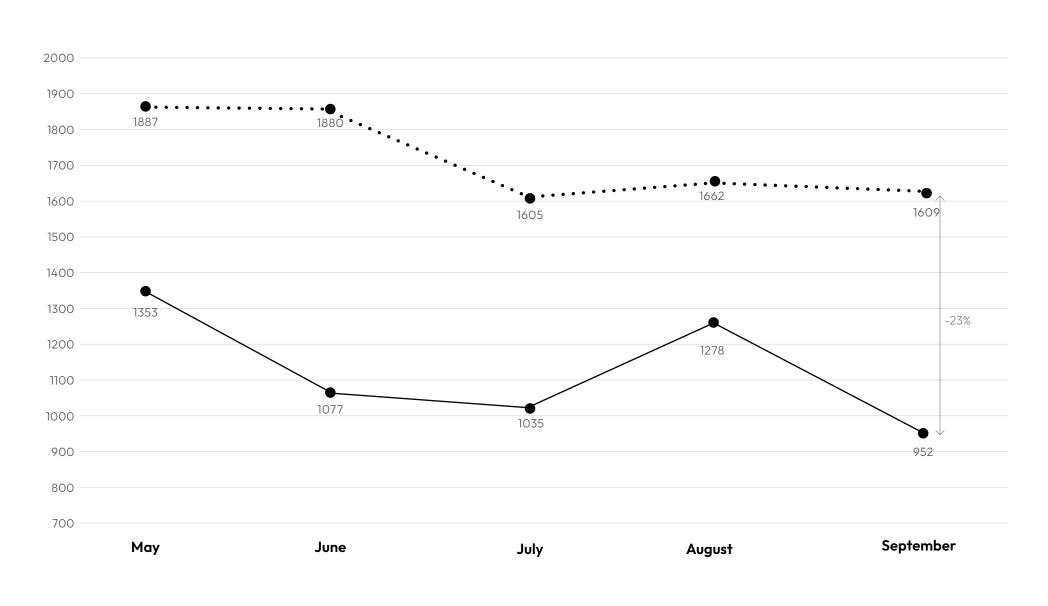
#### Santa Clara County September 2022



## **Contracts Signed**

BY MONTH, YEAR-OVER-YEAR

Current Year Previous Year



### Santa Clara County

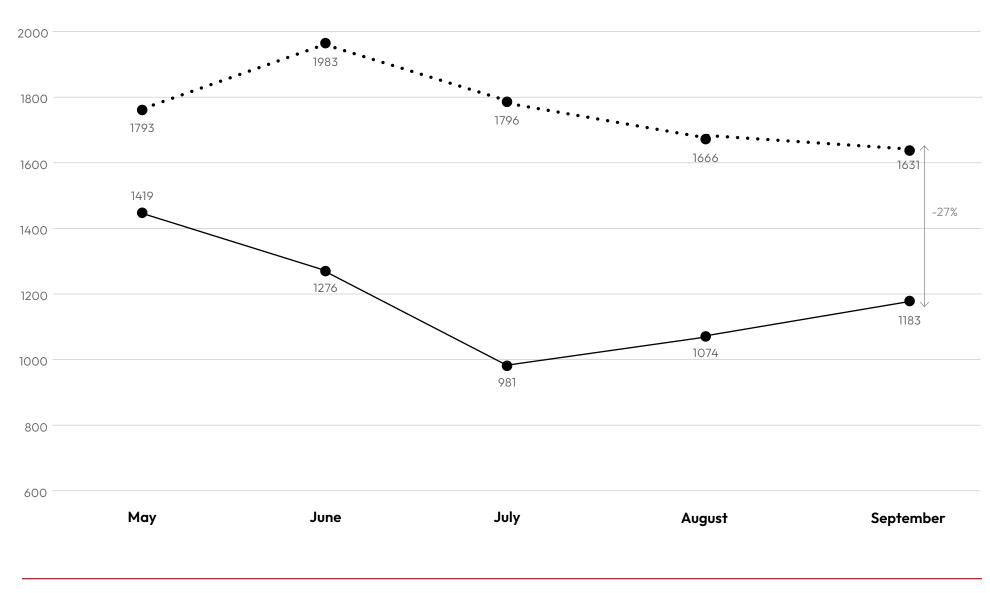
September 2022



## **Closed Sales**

#### BY MONTH, YEAR-OVER-YEAR

Current Year Previous Year

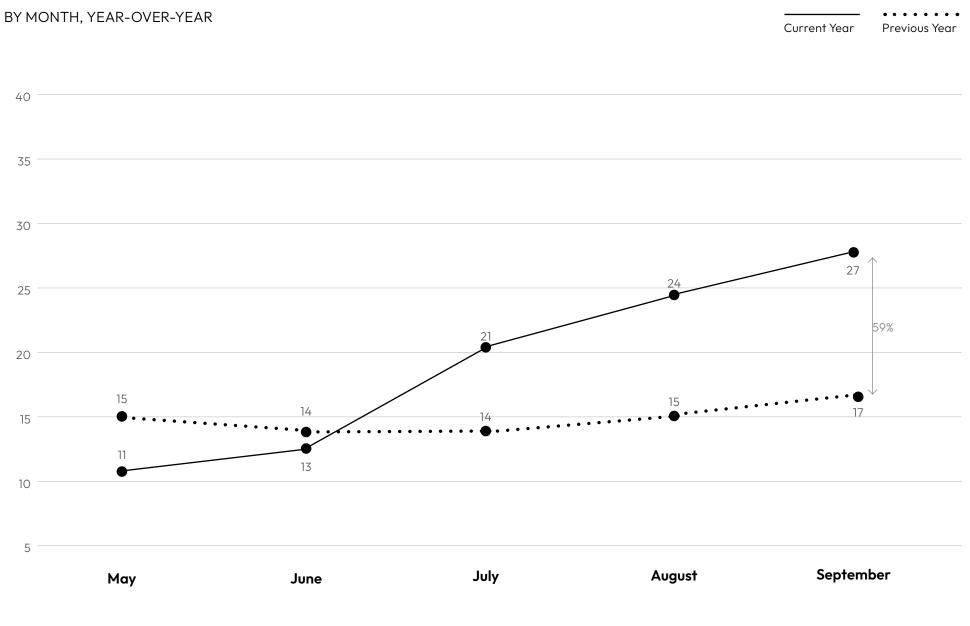


#### Santa Clara County

September 2022



### Average Days-on-Market



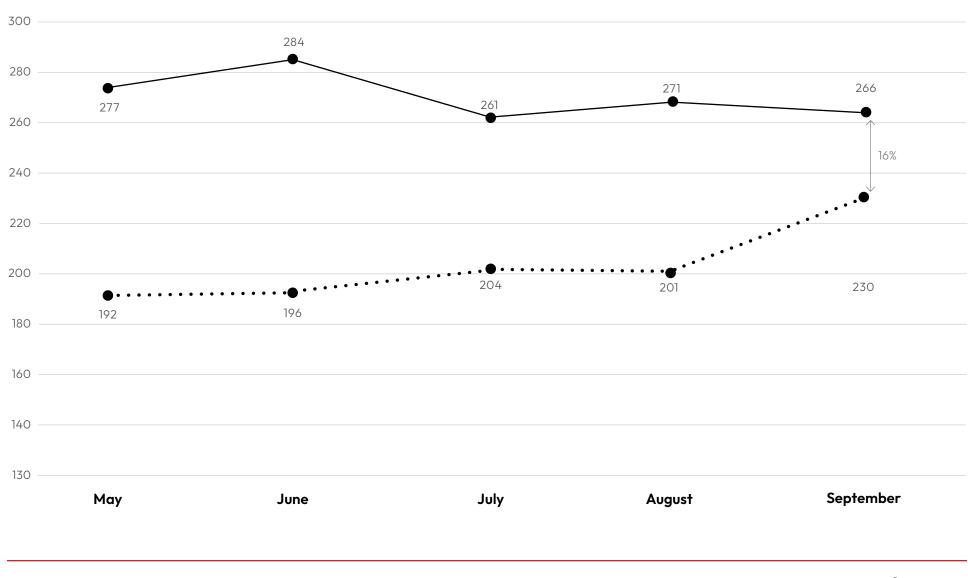
#### Santa Clara County September 2022



# Luxury Listings for Sale (\$3 Million+)

BY MONTH, YEAR-OVER-YEAR

Current Year Previous Year



### Santa Clara County

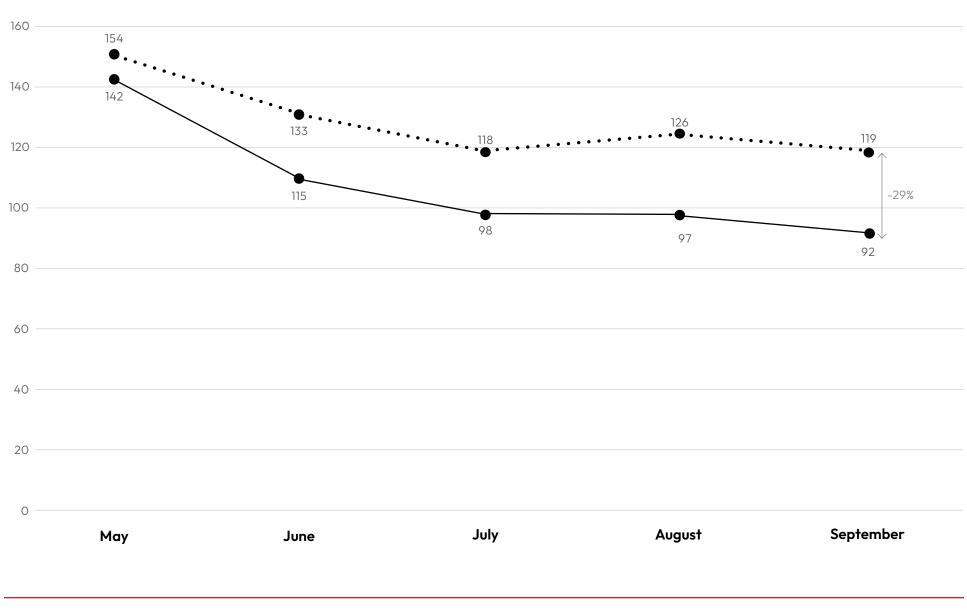
September 2022



## Luxury Contracts Signed (\$3 Million+)

BY MONTH, YEAR-OVER-YEAR

Current Year Previous Year



### Santa Clara County

September 2022



### **Dedicated to Success**

Being an independently owned and operated franchise of Keller Williams, KW Bay Area Estates has the position as the Bay Area's foremost luxury real estate services firm with the execution of best-in-class customer service. KWBAE's unparalleled team consists of more than 250 associates and professionals strategically located in Los Gatos and Saratoga. Under the same ownership, we have our sister offices of KW Coastal Estates and KW South Bay Commercial.

With uncompromising principles, KW Bay Area Estates has established a new standard of excellence within the industry. The company's growth has been strategic and exciting. Since its inception, the team has successfully represented more than 7,000 transactions, totaling more than \$8 billion in total sales.

Dedicated to upholding unparalleled standards for integrity and client care, they strive to create a culture where agents thrive while developing their own businesses to their maximum potential. KW Bay Area Estates has given their agents over \$2.5 million in profit share.



Listing presented by Stefan Walker DRE#1137925

#### KWBAE.COM

**KELLER**WILLIAMS

16780 Lark Ave, Los Gatos, CA 95032 12820 Saratoga-Sunnyvale Rd, Saratoga, CA 95070 Each Office Is Independently Owned and Operated. Equal Housing Opportunity.

All rights reserved. This information may not be copied, used, or distributed without KW Bay Area Estates' consent. Data is pulled from MLSListings Inc. While information is believed true, no guarantee is made of accuracy. All data, including all measurements and calculations of area, is obtained from various sources and has not been, and will not be, verified by KW Bay Area Estates or MLS.

Market report prepared by Carl Battiste and Michael Salhany.